

The Iraq War Ledger (2013 Update)

A Look at the War's Human, Financial, and Strategic Costs

Matthew Duss and Peter Juul March 2013

Ten years ago this month, the United States invaded and occupied Iraq. This anniversary is an appropriate time to examine, once again, the costs and benefits to U.S. national security from our intervention there.

On May 1, 2003, President George W. Bush stood aboard the deck of the aircraft carrier USS Abraham Lincoln and declared to the country and to the world that "Major combat operations in Iraq have ended. In the battle of Iraq, the United States and our allies have prevailed."

As Americans would quickly find out, President Bush's declaration of victory was severely premature. Iraq would soon be in the throes of a violent insurgency and, eventually, a full-blown sectarian civil war.

Ten years after that speech, the U.S. military has exited Iraq. Iraq has made progress but still struggles with insecurity and deep political discord. Though the level of violence has remained down from its 2006–2007 peak—when dozens of bodies could be found on Baghdad's streets every morning—Iraq still endures a level of violence that in any other country would be considered a crisis. Still, the end of former Iraq President Saddam Hussein's brutal regime represents a considerable global good, and a nascent democratic Iraqi republic partnered with the United States could potentially yield benefits in the future.

But when weighing those possible benefits against the costs of the Iraq intervention, there is simply no conceivable calculus by which Operation Iraqi Freedom can be judged to have been a successful or worthwhile policy. The war was intended to show the extent of America's power. It succeeded only in showing its limits.

The tables and charts below tell the tale. We have grouped these costs into three categories:

- The human costs, dealing with American and Iraqi casualties
- The financial costs, dealing with the expense of the war and of the continued care for its veterans

• The strategic costs, dealing with the impact of the Iraq intervention on U.S. power and influence in the Middle East and on the global stage

Before turning to those tables and charts, however, we would like to make two additional points.

First, it is critical to remember the shifting justifications for the U.S. intervention in Iraq. The Iraq invasion was sold to the American public on the basis of Saddam Hussein's supposed possession of weapons of mass destruction and his alleged relationship with Al Qaeda. When both claims turned out to be false, the Bush administration justified the intervention on the idea that a democratic Iraq would be an ally in the "war on terror" and an inspiration for democratic reform in the Middle East. These arguments remain, at best, highly questionable.

Second, the authors would like to make clear that this analysis of the costs of the Iraq war in no way diminishes the sacrifice, courage, and honor displayed by the U.S. military in Iraq. Americans troops have served and died in Iraq at the behest of the American people and two of their commanders-in-chief. This is why it is important to draw the correct lessons from our nation's invasion of Iraq. In order to do that, its costs must be examined honestly and rigorously.

Human costs

The numbers for total deaths and Iraqi civilian deaths represent the lower end of estimated deaths caused by the Iraq war. We would like to acknowledge that other studies, such as those carried out by the Johns Hopkins Bloomberg School of Public Health and the Iraq Family Health Survey, estimate much higher civilian deaths as a result of the war.¹

• **Total deaths:** Between 110,663 and 119,380

Coalition deaths: 4,803²
 U.S. deaths: 4,484³
 U.S. wounded: 32,200⁴

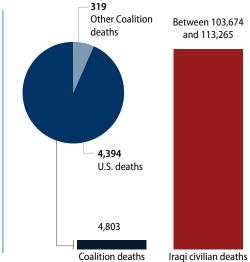
• U.S. deaths as a percentage of coalition deaths: 93.37 percent

Iraqi Security Force, or ISF, deaths: At least 10,125⁵
 Total coalition and ISF deaths: At least 14,926

• Iraqi civilian deaths: Between 103,674 and 113,2656

Non-Iraqi contractor deaths: At least 463
 Internally displaced persons: 1.24 million⁷

• **Refugees:** More than 1.6 million⁸



Financial costs

- Cost of Operation Iraqi Freedom: \$806 billion9
- Projected total cost of veterans' health care and disability: \$422 billion to \$717 billion 10

Strategic costs

The foregoing costs could conceivably be justified if the Iraq intervention had improved the United States' strategic position in the Middle East. But this is clearly not the case. The Iraq war has strengthened anti-U.S. elements and made the position of the United States and its allies more precarious.

Empowered Iran in Iraq and region. The Islamic Republic of Iran is the primary strategic beneficiary of the U.S.-led intervention in Iraq. The end of Saddam Hussein's regime removed Iran's most-hated enemy (with whom it fought a hugely destructive war in the 1980s) and removed the most significant check on Iran's regional hegemonic aspirations. Many of Iraq's key Iraqi Shia Islamist and Kurdish leaders enjoy close ties to Iran, facilitating considerable influence for Iran in the new Iraq.

Created terrorist training ground The years of U.S. occupation in Iraq created not only a rallying call for violent Islamic extremists but also an environment for them to develop, test, and perfect various tactics and techniques. These tactics and techniques are now shared, both in person and via the Internet, with extremists all over the region and the world, including those fighting U.S. troops in Afghanistan. Iraq continues to struggle with the problem of terrorism, and ranked first in the 2012 Global Terrorism Index published by the Institute for Economics and Peace.¹¹

Loss of international standing. While abuses are perhaps inevitable in any military occupation, the images and stories broadcast from Iraq into the region and around the world have done lasting damage to the United States' reputation as a supporter of international order and human rights. Gen. David Petraeus has said that the damage done to the United States' image by Abu Ghraib is permanent, calling it a "nonbiodegradable" event.

Diverted resources and attention from Afghanistan. Rather than stay and finish the job in Afghanistan as promised, the Bush administration turned its focus to Iraq beginning in 2002, in preparation for the 2003 invasion. Special Forces specializing in regional languages were diverted from Afghanistan to Iraq, and Predator drones were sent to support the war in Iraq instead of the hunt for Al Qaeda in Afghanistan and Pakistan.

Stifled democracy reform. While the Arab Awakening of 2011 is a potentially positive development, there's no evidence that the Iraq war contributed to this in any positive way. A 2010 RAND study concluded that, rather than becoming a beacon of democracy, the Iraq war hobbled the cause of political reform in the Middle East. The report stated that

"Iraq's instability has become a convenient scarecrow neighboring regimes can use to delay political reform by asserting that democratization inevitably leads to insecurity." Iraqi Prime Minister Nouri al-Maliki has shown little interest in strengthening the institutions of Iraq democracy, but rather focused on consolidating his own power. Rather than supporting democratic forces in neighboring Syria, Iraqi Prime Minister Nouri al-Maliki has repeatedly voiced support for Syrian dictator Bashar al-Assad.

Fueled sectarianism in region. The invasion of Iraq replaced a prominent Sunni Arab State with one largely controlled by Iraq's Arab Shia majority. While the end of the oppression of Iraq's Shia majority is a positive thing, this shift has exacerbated regional tensions between Shia and Sunni, including in Saudi Arabia, Yemen, Lebanon, and Bahrain (where the U.S. Fifth Fleet is based). Lingering disputes in Iraq between Sunni and Shia Arabs, Kurds, and Turkmen also continue to invite exploitation by both state and non-state actors.

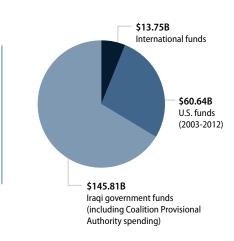
More detailed costs

Veterans

- Total U.S. service members who have served in Iraq or Afghanistan:
 More than 2 million¹³
- Total Iraq/Afghanistan veterans eligible for VA health care: 1.6 million 14
- Total Iraq/Afghanistan veterans who have used VA health care since FY 2002: 896,000 (56 percent of eligible veterans)
- Total Iraq/Afghanistan veterans with PTSD: At least 260,000 (29 percent of those veterans who have used VA health care; does not include Vet Center or non-VA health care data)
- Suicide rate of Iraq/Afghanistan veterans using VA health care in FY 2008: 38 suicides per 100,000 veterans¹⁵
 - National suicide rate, 2007: 11.26 per 100,000 Americans¹⁶

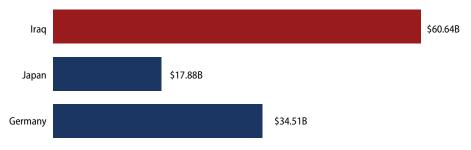
Iraq reconstruction (as of September 30, 2011)¹⁷

- Total funding: \$220.21 billion
- Iraqi government funds (including Coalition Provisional Authority spending): \$145.81 billion
- International funds: \$13.75 billion
- U.S. funds (2003-2011): \$60.64 billion
 - Total U.S. unexpended obligations: \$1.62 billion
 - Average U.S. daily expenditure: \$15 million per day



Comparative U.S. Post-World War II reconstruction assistance¹⁸ (1946-1952)

2012 dollars



Economic and quality of life indicators

| | Prewar | 2012 | |
|------------------------------|---|---|--|
| Iraqi oil production | 2.58 million barrels per day | 2.42 million barrels per day (yearly average) ¹⁹ | |
| Iraqi electricity production | Nationwide: 3,958 megawatts Hours per day (estimated): 4-8 | Nationwide: 8,400 megawatts per day Hours per day: 7.6 ²⁰ | |
| Telephones | Cell phones: 80,000 Land lines: 833,000 | Cell phones: 23 million ²¹ Landlines: 1.2 million homes ²² | |
| Water | 12.9 million people had potable water | 24 million people have potable water ²³ | |
| Sewerage | 6.2 million people served | January 30: 11.5 million people served | |
| Internal refugees | 1,021,962 | January 2013: 1,343,408 ²⁴ | |
| Iraqi refugees | 500,000 | January 2013 (including Jordanian and Syrian government estimates): 1,343,408 ²⁵ Iraqi refugees settled in the United States: 73,000 ²⁶ | |

Displaced minority populations: 27

Total decline in minority population: 2.46 million to 4.29 million

At least 47.5 percent of total minority population

| | Prewar | 2011 | Fled |
|-------------|------------------------|-------------------|----------------------|
| Christians | 1.4 million | 400,000-600,000 | 800,000- 1 million |
| Turkmen | 800,000 | 200,000 | 600,000 |
| Sabaeans | 60,000-70,000 | 5,000-10,000 | 50,000-65,000 |
| Yazidis | 600,000-700,000 | Less than 500,000 | 100,000-200,000 |
| Shabaks | 400,000-500,000 | 200,000-500,000 | 100,000-300,000 |
| Feyli Kurds | 1 million- 1.5 million | 100,000-120,000 | 880,000- 1.4 million |
| Kaka'is | 200,000 | 60,000-70,000 | 130,000-140,000 |

Sources: Special Inspector General for Iraq Reconstruction, "January 2010: Quarterly Report to Congress" (2010), pg. 23, 29, 38, 50-51, 55; Special Inspector General for Iraq Reconstruction, "Applying Iraq's Hard Lessons" (2009), pg. 23; Brookings Institution: "Iraq Index" (2010).

Matthew Duss is a Policy Analyst and Director of Middle East Progress, and Peter Juul is a Policy Anaylst at American Progress.

Endnotes

- Gilbert Burnham and others, "Mortality after the 2003 invasion of Iraq: a cross-sectional cluster sample survey,"The Lancet 368 (9545) (2006): 1421–1428, available at http://www.thelancet. com/journals/lancet/article/PIIS0140-6736(06)69491-9/abstract; Iraq Family Health Survey Study Group, "Violence-Related Mortality in Iraq from 2002 to 2006," New England Journal of Medicine (2008): 484 - 493, available at http://www.nejm.org/ doi/full/10.1056/NEJMsa0707782#t=abstract.
- "Iraq Coalition Military Fatalities By Year," available at http:// icasualties.org/ (last accessed Nov. 22, 2011)
- 3
- "Irag Coalition Casualties: U.S. Wounded Total," available at http:// icasualties.org/Iraq/USCasualtiesByState.aspx (last accessed Nov. 22, 2011)
- "Iraqi Deaths, ISF," available at http://icasualties.org/Iraq/IraqiDeaths.aspx (last accessed Dec. 1, 2011)
- "Iraq Body Count," available at http://www.iraqbodycount.org/
- Internal Displacement Monitoring Centre, "Iraq: Internally Displaced Population," available at http://www.internal-displacement.org (last accessed Dec. 1, 2011)
- UNHCR, "2011 Country Operations Profile: Iraq," available at http://www.unhcr.org/pages/49e486426.html, (Last accessed
- Amy Belasco, "The Cost of Iraq, Afghanistan, and Other Global War on Terror Operations Since 9/11" Washington: Congressional Research Service, 2011), available at http://www.fas.org/sgp/crs/ natsec/RL33110.pdf
- Joseph Stiglitz and Linda Bilmes, The Three Trillion Dollar War, (New York: WW Norton and Company, 2008) p. 59.
- Vision of Humanity, "Global Terrorism Index," November 2012, available at http://www.visionofhumanity.org/wp-content/uploads/2012/11/Global-Terrorism-Index-Fact-Sheet.pdf.
- Matt Duss, "Petraeus: Damage Done By Abu Ghraib Is Permanent," ThinkProgress, April 1, 2010, available at http://thinkprogress. org/security/2010/04/01/175978/petraeus-damage/
- White House, "Strengthening Military Families: Meeting America's Commitment" (2011), available at http://www.defense.gov/ home/features/2011/0111 initiative/strengthening our military january 2011.pdf

- 14 Erin Bagalman, "Mental Disorders Among OEF/OIF Veterans Using VA Health Care: Facts and Figures," February 4, 2013, http://www. fas.org/sgp/crs/misc/R41921.pdf, 1.
- 15 Ibid.
- 16 Centers for Disease Control, "Suicide: Facts at a Glance," Summer 2010, http://www.cdc.gov/ViolencePrevention/pdf/Suicide DataSheet-a.pdf.
- Special Inspector General for Iraq Reconstruction, "Quarterly Report to Congress," October 2011, http://www.sigir.mil/publications/quarterlyreports/October2011-Figures.html.
- Nina Serafino, Curt Tarnoff, and Dick K. Nanto, "U.S. Occupation Assistance: Iraq, Germany, and Japan Compared," (Washington: Congressional Research Service, March 23, 2006), available at http://assets.opencrs.com/rpts/RL33331 20060323.pdf.
- 19 SIGIR, "Learning from Iraq," 84.
- 20 Ibid. p. 78-79.
- 21 Ibid, p. 85.
- SIGIR, "Quarterly Report to Congress" (July 2011), http://www. sigir.mil/files/quarterlyreports/July2011/Report - July 2011.pdf,
- 23 SIGIR, "Quarterly Report to Congress" (October 2011), p. 85.
- UNHCR Iraq Operation, "Monthly Statistical Update on Return -December 2012," December 31, 2012, available at http://reliefweb.int/sites/reliefweb.int/files/resources/UNHCR%20Iraq%20 Operation%20Monthly%20Statistical%20Update%20on%20 Return%20December%202012.pdf.
- "2013 UNHCR Country Operations Profile Iraq," available at http://www.unhcr.org/pages/49e486426.html; UNCHR Iraq Operation, "Monthly Statistical Update on Return – December
- SIGIR, "Quarterly Report to the United States Congress," October 26 30, 2012, available at http://www.sigir.mil/files/quarterlyreports/ October2012/Report - October 2012.pdf.
- 27 Ibid, p. 50.